Fiscal Year 2021-2022

#### Office of Homeless Solutions



Newly created emergency shelter beds



**Supported with emergency shelter** 



Households assisted with rapid rehousing or deposit assistance

## **Senior Programs**



Seniors attended **20,725** in person activities and events





513,440
Home delivered meals served



102,128
Congregate meals

# **Community Services Programs**



11,254 households received \$74.2 million in Emergency Rental Assistance (ERA) funding



\$7.8 million distributed in rent and utility financial services



5,136 households received utility bill assistance



996 households received rental assistance



4,348 tenants and landlords received education on the Arizona Residential Landlord and Tenant Act



2,624 residents filed federal tax returns resulting in \$4.2 million in refunds to the Phoenix community



183 volunteers provided 9,079 hours of service

# **Head Start Birth To Five Program**

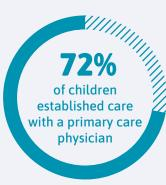
- \* 3,172 Children served
- \* 2,949 Families served
- \* 112 Foster children served
- \* 77 Children experiencing homelessness served
- \* 243 Individualized Education Programs (IEP)
- \* 42 Individualized Family Service Plans (IFSP)



2,583 children completed medical exams



2,479 children completed dental exams



95%
of children obtained
medical insurance
and a medical
provider

#### **Annual Average Attendance**

**75**%

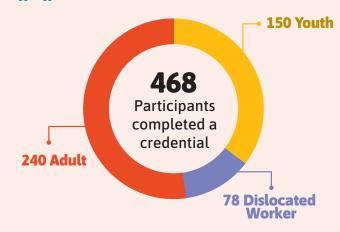
Early Head Start (0 – 3 yrs)

82%

Head Start (3 – 5 yrs)

### **Business & Workforce Development**



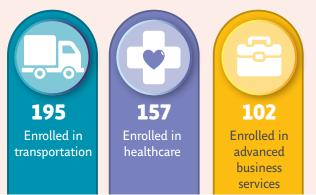


#### **Employment Rate**

Employment for participants within 12 months of exiting the program



#### **Top 3 Adult and Dislocated Worker Industries**



# **Management Services**



\$204.5 million under management 427 full time positions



Fiscal distributed \$37 million in contract payments



Maintained 15 Senior Centers and 3 Family Services Centers



Processed 269 contracts and amendments valued at \$125 million

# Family Advocacy Center Victim Services

4,459 Clients served

658 Orders of Protection and Injunctions Against Harassment

Forensic nurse exams completed

Clients provided emergency shelter

PHOENIX.GOV/FAC

# **Strategic Initiatives**







47 healthy youth workshops reaching 986 youth & 98 adults