

2024 Self-Certification Renewal

Audit Overview

Ken Alexander Deputy Director Building and Fire

Self-Certification Statistics

<u>Year</u>	<u>Permits</u>	<u>Va</u>
2010	32	
2011	89	\$
2012	177	\$1
2013	259	\$2
2014	369	\$2
2015	362	\$3
2016	492	\$3
2017	595	\$2
2018	625	\$3
2019	458	\$2
2020	348	\$1
2021	372	\$1
2022	395	\$4
2023	336	\$2
<u>Totals:</u>	<u>4,909</u>	<u>\$3,2</u>

6

PLANNING & DEVELOPMENT

PRESERVE

SHAPE

BUILD

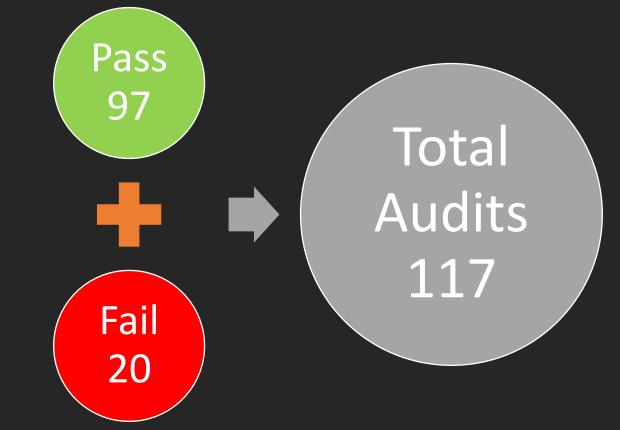
aluation \$5,200,144 \$46,877,423 139,449,697 253,761,377 289,478,768 322,756,029 313,700,000 259,872,904 384,437,817 282,606,330 175,450,970 199,451,104 403,528,466 206,550,082

<u>\$3,283,121,111</u>

Audit Results & Statistics



PRESERVE SHAPE BUILD





Audit Results & Statistics

Scoring	F=10 < \$2.5M F=20 > \$2.5M
Average Passing Score	3.9
Average Failing Score	17.6
Highest Failing Score	36
Lowest Passing Score	0

Audit Results & Statistics



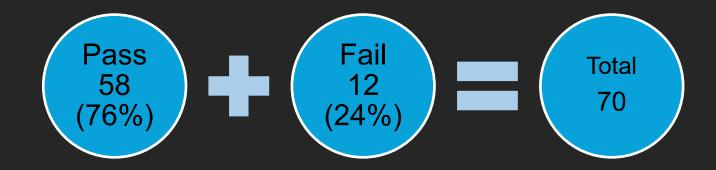
PRESERVE SHAPE BUILD

Audit Fails	3 Fails = out of program
# Pros with 1 Fail	14
# Pros with 2 Fails	2
# Pros with 3 Fails	1


Automatic Audits



PRESERVE SHAPE BUILD



Random Audits





PRESERVE SHAPE BUILD



Audit Procedures & Scoring



Random Audit - Building

- Approximately 10% of all projects that are not subject to Automatic Audit
- Requires structural peer review
- Requires electrical peer review for systems that exceed 400A or 22K AFC
- No additional audit fee





PRESERVE

Random Audit – Civil, Site, Landscape

- Approximately 10% of all projects that are up to 5 acres in area
- No additional audit fee





Automatic Audit - Building

- New construction, change of occupancy, initial TI 10,000 sf & above
- Remodels and shell buildings 25,000 sf and above
- New E and I occupancies
- New A occupancies with occupant load of 300 or more
- Marijuana and ambulatory care facilities
- Standard plans
- Structural or electrical peer review not required
- Audit fee = one half traditional plan review fee





PRESERVE

H

Automatic Audit – Civil, Site Landscape

- Projects over 5 acres
- Landscape plans for projects located in Downtown Code (DTC) or Walkable Urban Code (WU) zoning districts
- Grading and Drainage plans with off-site improvements
- Audit fee = one half traditional plan review fee





Audit Procedures & Scoring

Scoring Procedure

- One point per code item
- 10 points = fail if valuation less than \$2.5M
- 20 points = fail if valuation more than \$2.5M



Post Audit Procedures

- Summary of audit results
 - ✓ Emailed to Self-Certified professional and Inspections
 - ✓ Letter mailed to Self-Certified professional and Owner of Record



Audit Procedures & Scoring

Appeal Process

Plan Review Meeting


• 7 calendar days after receiving results; No charge

Administrative Review with Building Official or City Manager's Rep

• Within 3 business days of a plan review meeting; \$300 or \$450

Appeal to Development Advisory Board

Within 10 calendar days of a hearing decision; \$600



Questions?